

Rolling Shutters and Rolling Grilles

NEW: Matching side door NT 60







Hörmann brand quality	4
Sustainable production	6
Good reasons to try Hörmann	8
Application areas	10
Door types	
SB rolling shutter / rolling grille	12
TGT rolling shutter / rolling grille	20
DD rolling shutter / rolling grille	24
Classic rolling shutter / rolling grille	28
Door curtains	
Rolling shutter laths	32
Rolling grille curtains	34
Locks	36
Side doors	38
Colours	40
Safety features and performance characteristics	42
Compatible system solutions	44
OPERATORS Controls	46 51
Accessories	54
Overview of design features	62
2.2	
Hörmann product range	66


Copyright: No part or excerpt may be reproduced without our prior permission. Subject to changes. The doors shown are example applications – no guarantee.

Hörmann Brand Quality

Reliable and oriented towards the future



Kirow Ardelt GmbH, Leipzig



In-house product development

At Hörmann, innovation is produced in-house – highly qualified employees of the development department are in charge of product optimisation and new developments. This results in market-ready, high-quality products that are very popular around the globe.



Modern manufacturing

All the essential door components, such as profiles, side guides, support brackets and fittings are developed and produced by Hörmann – not bought in from here, there and everywhere.

This ensures greatest compatibility between the door, operator and control. The certified Management System guarantees the highest level of quality from development, through production to shipping.

This is Hörmann quality - Made in Germany.





As Europe's leading manufacturer of doors, hinged doors, frames and operators, we are committed to high product and service quality. This is how we set standards on an international scale.

Highly-specialised factories develop and manufacture construction components that are characterised by excellent quality, functional safety and a long service life.

Our presence in the global economy's key regions makes us a strong, future-oriented partner for industrial and public construction projects.



It goes without saying that spare parts for doors, operators and controls are original Hörmann parts that come with a guaranteed availability of 10 years.



Competent advice

Experienced specialists within our customer-oriented sales organisation accompany you from the planning stage, through technical clarification up to the final building inspection. Complete working documentation, such as technical manuals, is not only available in printed form, but is always accessible and up-to-date at www.hoermann.com

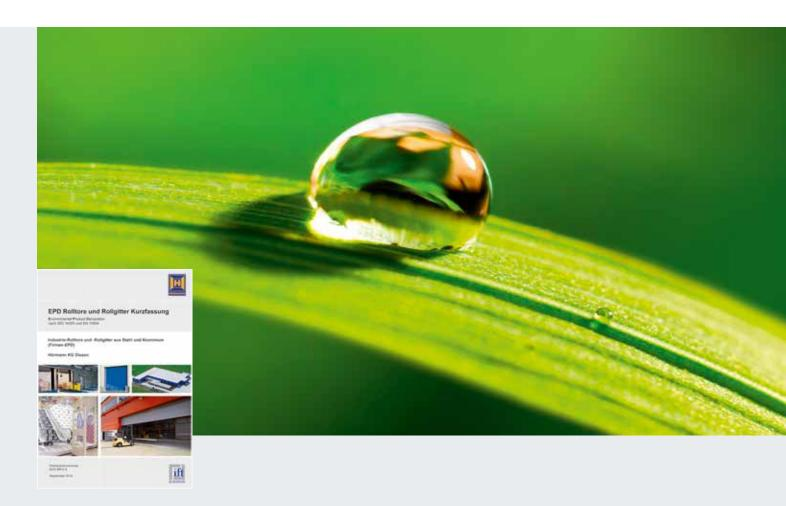


Fast service

Our extensive service network means that we are always nearby and at your service around the clock. This is a major advantage in terms of inspections, maintenance and repairs.

Sustainable Production

For future-oriented construction



Sustainability documented and approved by the ift in Rosenheim

Hörmann has received confirmation of the sustainability of all its rolling shutters and rolling grilles through an environmental product declaration (EPD) in accordance with ISO 14025 and EN 15804 from the Institut für Fenstertechnik (IFT – Institute of window technology) in Rosenheim. The inspection was based on the Product Category Rules (PCR) "Doors and Gates". Environmentally friendly production was confirmed by a lifecycle analysis in accordance with DIN ISO 14040 / 14044 for all rolling shutters and rolling grilles.

Sustainably produced rolling shutters and rolling grilles from Hörmann

Ecological quality

Environmentally-friendly production through a comprehensive energy management system

Economical quality

A long service life and low maintenance costs thanks to the use of high-quality materials

Process quality

Sustainable production processes through optimised material use

Sustainable construction with Hörmann's expertise

Hörmann has been able to gain great expertise in sustainable construction through various projects. We also apply this know-how to support your projects. Another advantage:
For every project order, the required data for LEED certification are automatically generated.









Find out more about Hörmann's environmental activities in the "We Think Green" brochure.

Simple and Sustainable Planning

With the Hörmann Architects' Program and energy savings compass



The Architects' Program More than 9000 drawings for over 850 products

Planning with Hörmann products is now even easier thanks to a modern, user-friendly interface. Clearly structured navigation via drop-down menus and symbols, as well as a search function, give you faster access to tender specifications and drawings (in DWG and PDF format) of over 850 Hörmann products. Photo-realistic presentations provide additional information on many products.

The Architects' Program can be downloaded free-of-charge from the Hörmann Architects' Forum.

The energy savings compass For sustainable planning

Hörmann's energy saving compass shows how external and internal doors are planned with energy-efficiency and sustainability in mind. An integrated calculated module estimates the amortisation period for door modernisation.



Plan with the energy savings compass at: www.hormann.co.uk/energysavingscompass

Good Reasons to Try Hörmann

Innovations from the market leader



Safe and proven

Manual door opening and closing is facilitated significantly by the tension spring assembly. Rolling shutters/rolling grilles SB and TGT up to 6000×4500 mm can be moved with little force. For rolling shutters/rolling grilles with an optional operator, the tension spring assembly reduces wear on the mechanical door elements and operator technology.

For further information, see pages 12-15.

Power limit as standard for WA 300 R S4 / WA 300 AR S4

In combination with these operators, the rolling shutters / rolling grilles SB and TGT are characterised by a **high level of safety when opening and closing.** Thanks to the standard power limit in the "Open" and "Close" directions, most curtain variants and size ranges do not require the installation of a closing edge safety device and lintel trap guard to meet the requirements of DIN EN 12453. In addition, the door is **very low maintenance**, since there are no sensors with spiral cables susceptible to wear fitted to the door curtain.

For further information, see pages 46 – 47.



Accessory package S6 with FU operator and control

Optimise your operations and minimise heat loss with the optional accessory package S6 incl. FU operator for the rolling shutter DD with Decotherm curtain. The door opens at up to 1.1 m/s – and thus almost as fast as a high-speed door. Further advantages: fitting dimensions as well as procurement and operating costs are significantly lower than for a high-speed door. Thanks to the soft start and soft stop function, the door runs particularly gently despite the speed – this takes stress off the door mechanism, thus extending the service life of the door. A light grille in the side guide ensures the necessary high security and is also reliably protected against wear and damage.

For further information, please see page 49.

Well thought-out design with guide channel and wind locks

The rolling shutter guide channel DD **effectively reduces wear on the door curtain.** If necessary, you can easily replace the funnel.

In addition, our developments often fulfil several functions. For example, wind locks on the rolling shutter curtains **protect your door from damage due to wind loads**; at the same time they provide **excellent burglar protection**, since the profiles cannot be pushed out of the guide.

For further information, please see page 36.

Application Areas

A matching door type for every purpose

Compact, spacesaving construction for shopping centres

SB rolling shutter / rolling grille
DD rolling grille

You can find additional door solutions for store entrances in the brochure "RollMatic Rolling Grille".



Optimised door systems for logistics

SB rolling shutter / rolling grille
DD rolling shutter
DD rolling shutter S6



Easy operation for commercial buildings, warehouses and agriculture

SB rolling shutter /
rolling grille
(manually operated)
SB rolling shutter /
rolling grille
(with operator)



A secure door for underground garages and multistorey car parks

TGT rolling shutter / rolling grille
DD rolling shutter / rolling grille

You can find additional door solutions for underground and collective garages in the brochure "Door Systems for Collective Garages".



Large doors for industrial halls and disposal companies

DD rolling shutter / rolling grille



Ideal solutions for special requirements

DD rolling shutter / rolling grille
Classic rolling shutter / rolling grille



SB Rolling Shutter / Rolling Grille

Simple manual operation for door openings up to $6000 \times 4500 \text{ mm}$



Shopping centres

This door features space-saving design and high operational safety in all situations, e.g. with emergency opening from the outside, which is especially suited for small shop entrances.

The inexpensive solution as a manual rolling shutter with tension spring assembly





Agriculture

This robust, inexpensive solution with steel or aluminium rolling shutter curtains is available for door widths up to 5000 mm



Warehouses

Easy operation as a manual rolling shutter with tension spring assembly.

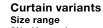
SB Rolling Shutter / Rolling Grille

Simple manual operation thanks to an innovative tension spring assembly





With tension spring assembly



(W × H, max.)



Decotherm S, steel 5000 × 4500 mm



HR 120 A, aluminium 5000 × 4500 mm



HR 120 aero, aluminium 4000 × 4000 mm




HG-L, aluminium 6000 × 4500 mm



HG 75, aluminium 6000 × 3500 mm

Tension spring assembly

- The innovative tension spring assembly allows easy opening and closing without great exertion of force 11
- Ideally compensated curtain weight



Chain Hoist

- Easy opening and closing via the interior or exterior handle 1
- · Particularly convenient with an optional chain hoist (recommended for doors higher than 3500 mm) 2



Well thought-out door design

- · Reduced fitting times, since the entire door construction, including support brackets and side guides, is fitted as a frame unit to the building structure
- Limited sideroom of only 165 mm facilitates fitting in narrow spaces 3
- Plastic runners and brush seals in the aluminium side guides ensure quiet door travel

All curtains with wind locks or pull-out protection as standard! For further information, please see page 36.

Overview of curtains From page 32

SB Rolling Shutter / Rolling Grille

The convenient operator solutions with soft start and soft stop



Warehouses

Convenient operation with operator





Logistics

The ideal solution for low to medium operational frequencies.



Agriculture

This robust, inexpensive solution with steel or aluminium profiles is available for door widths up to $5000\ \text{mm}$



Shop doors

The convenient rolling grille solution with operator up to 6000 mm door width for secure night time locking

SB Rolling Shutter / Rolling Grille

High security due to power limit as standard



Also available as an external rolling shutter!

2


3



With tension spring assembly

Curtain variants Size range

(W × H, max.)



Decotherm S, steel 5000 × 4500 mm



HR 120 A, aluminium 5000 × 4500 mm



HR 120 aero, aluminium 4000 × 4000 mm



HG-L, aluminium



HG 75, aluminium 6000 × 3500 mm

Operator variants

WA 250 R S4 1

The inexpensive operator with pressand-hold operation

WA 300 R S4 1

The comfortable operator with impulse operation

WA 300 AR S4 2

The side-flanged compact operator

Soft start and soft stop

 Ensures quiet door travel, reducing wear on the door and operator

Power limit in "Open" and "Close" directions as standard

- Easy to fit, since no closing edge safety device and lintel trap guard needs to be installed on the door
- Low maintenance, as there are no sensors with spiral cables susceptible to wear fitted to the door curtain
- **Economical**, due to short fitting times and low maintenance requirements

Release directly on the operator as standard

- Integrated maintenance release directly on the operator
- The door can be switched to manual operation at any time
- The door remains fully functional, even in the event of a power failure
- Can be optionally operated from the exterior of the building

Easy fitting

- No additional side space requirement with the operators WA 250 R S4, WA 300 R S4
- Optional fitting gearbox allows for fitting without a forklift in difficult fitting situations (see page 50)

Optional cover

- To prevent accidental reaching into the door barrel for doors under 2500 mm height (housing in accordance with the requirements of EN 13241-1)
- Permanent protection from dirt and adverse effects of the weather
- Curtain cover PVSB protects the door barrel
- Operator cover VWA protects the operator
- Aluminium spring chamber cover AFA protects the spring systems




All curtains with wind locks or pull-out protection as standard! For further information, please see page 36.

Overview of curtains From page 32 Operators and controls From page 46

TGT Underground Garage Rolling Shutter / Rolling Grille

The door solution for collective garages with wear-free security technology



Residential and commercial building

The compact construction is ideal for fitting situations with limited space.



Residential and commercial building

The standard power limit offers a high level of safety when opening and closing without sensors on the door curtain which are prone to malfunctions.



Hotel garage

The underground garage rolling shutter / rolling grille is the ideal choice for up to 300 door cycles (open / close) per day.

TGT Underground Garage Rolling Shutter / Rolling Grille

High security without sensors on the door curtain



Application-optimised door technology

Constructed for over 200000 door cycles (open / close) and up to 300 door cycles (open / close) per day



With tension spring assembly

Curtain variants Size range

(W × H, max.)



Decotherm S, steel 5000 × 2400 mm



HG-L, aluminium 6000 × 2400 mm









Compact door construction

- Low required headroom of only 380 mm (Decotherm S) or 350 mm (HG-L) facilitates fitting in narrow spaces
- Reduced fitting times, since the entire door construction, including support brackets and side guides, is fitted as a frame unit to the building structure
- Secure rolling up of the rolling shutter or rolling grille curtain in the compact curtain cover PVTGT

Fast WA 300 R S4 operator

- An optimally adjusted ratio for the operator enables up to 20 % faster opening of the door in comparison with an SB rolling shutter / rolling grille
- Particularly low noise and gentle due to "soft start" and "soft stop"
- Galvanized sheet steel cover PVTGT as protection

Power limit in "Open" and "Close" directions as standard

- Easy to fit, since no closing edge safety device and lintel trap guard needs to be installed on the door
- Low maintenance, as there are no sensors with spiral cables susceptible to wear fitted to the door curtain
- **Economical**, due to short fitting times and low maintenance requirements

Tension spring assembly

- Supports the operator during the opening and closing of the door
- Special dimensions of the springs and guide channels ensure long service intervals
- The optional AFA aluminium spring chamber cover prevents accidental reaching into the tension springs
- Vision fields to monitor the status of the springs

Easy emergency release 5

- Easy and quick manual door opening
- Use of entrances and exits ensured even during power failures
- Can be optionally operated from the exterior of the building

All curtains with wind locks or pull-out protection as standard! For further information, please see page 36.

Overview of curtains From page 32 Operators and controls From page 46



Note: Compliance with the acoustic rating requirements in accordance with DIN 4109 depends on the acoustic planning and design of the building structure.

DD Rolling Shutter / Rolling Grille

New innovative rolling shutter generation for door openings up to a width of 12000 mm



Large doors


The robust design allows for door openings up to a height of 9000 mm.





Logistics

High opening and closing speeds with the accessory package S6 optimise your operations and reduce heat loses.



Night locking

The DD rolling grille is the ideal choice for secure night locking of large openings.

DD Rolling Shutter / Rolling Grille

More flexibility and simple fitting with the direct drive operator



The safe and fast rolling shutter with FU operator: rolling shutter DD Decotherm with the accessory packet S6









Narrow aluminium side guide

- Only 80 mm side space requirement for all door sizes
- Fitted quickly and easily directly to the building structure without anchor technology
- 2-part design from 6000 mm door height for better handling during transport and fitting
- Harmonious unit of side guides and preassembled aluminium subframe profiles
- Optionally with steel bracket fastening for insulated building openings or fitting by welding in steel construction

Limited sideroom

- Bearing side max. 180 mm
- Operator side max. 280 mm

Guide channel that is gentle on the door

- Less wear on the door curtain due to newly developed metal holders with polyamide sliding surfaces
- Service-friendly, easy dismantling

Easy fitting

- The door components can easily be positioned on the building structure using the metre line and console template
- Ready-to-fit unit consisting of curtain, barrel and support bracket
- Side guide markings for quick adjustment of the door's end-of-travel positions
- Stackable packaging units to optimise transport and logistics

Curtain and operator cover

- The door barrel is protected from dirt and adverse effects of the weather by the PVDD curtain cover
- As trap guard for doors less than 2500 mm high (required according to EN 13241-1)
- Can be extended by the VDD operator cover (closed unit: support brackets, curtain and operator)
- Made of galvanized sheet steel for use as an external rolling shutter

Optional accessory package S6 for rolling shutter DD Decotherm S

- Opening speed up to 1.1 m/sec
- FU operator with soft start and soft stop
- Safety light grille in the side guides
- L pads on the curtain interior for quiet door travel


For further information, please see page 53.

Curtain variants

Size range (W × H, max.)



Decotherm S, steel $10000 \times 9000 \text{ mm}$



HR 116 A, aluminium 12000 × 8000 mm



HR 120 A, aluminium 12000 × 8000 mm HR 120 S, steel 12000 × 8000 mm



HR 120 aero, aluminium 12000 × 8000 mm



HG-L, aluminium 9000 × 5500 mm



HG-V, aluminium (reinforced) 12000 × 8000 mm **HG-S, steel**

12000 × 8000 mm

All curtains with wind locks or pull-out protection as standard!

// NEW

Overview of curtains

Overview of curtains From page 32 Operators and controls From page 46

Classic Rolling Shutter / Rolling Grille

Individual solutions for opening widths up to 30 m



Large doors as coupled constructions (SSG)

Up to three rolling shutters or rolling grilles can be coupled in the opening up to 30 m wide and 6 m high using the SSG system. Once the doors have been opened, the mullions are unlocked manually and slid over to the side park positions.



Large doors for wide door openings and high wind loads

The Wind Protection System (WPS) increases the rigidity of the door against wind load. An aluminium telescopic support reliably braces the closed door. As a result, wind load classes 2 and higher can also be achieved for door widths above 10 m.







Door opening with sloping ground

A chamfered bottom profile compensates for differences in height with sloping ground; steps can also be bridged this way.



External rolling shutters

External rolling shutters are the perfect solution for hall openings that lack interior sideroom. If there is no overhead covering, we offer a special curtain cover in either galvanized sheet steel or stainless sheet steel.

Classic Rolling Shutter / Rolling Grille

Sturdy and reliable









Side guides 1

- Sturdy, made of 2 to 2.5-mm-thick galvanized steel
- Plastic runners with integrated brush seals ensure quiet door travel
- Wind locks with articulated design for higher wind loads

Advanced anchor technology 2

- For variable support
- Fitting and service-friendly screw connection
- With variable 30 mm increments and good sealing

Weld-on spacer brackets 3

- Especially suited for steel structures
- Can be directly welded onto the steel structure
- Ideally supplement the anchor technology in steel construction halls

Bend-resistant bottom profiles 4


- Sturdy aluminium profile for curtain reinforcement
- Weather-resistant, flexible EPDM tubular seal
- Prevents the penetration of dirt and rain
- Compensates for minor unevenness in the floor

Curtain variants

Size range (W × H, max.)




Decotherm S, steel $10000 \times 9000 \text{ mm}$



HR 116 A, aluminium 11750 × 8000 mm



HR 120 A, aluminium HR 120 S, steel 11750 × 8000 mm



HR 120 aero, aluminium 11750 × 8000 mm



HG-V, aluminium (reinforced) 11750 × 8000 mm **HG-S, steel** 11750 × 8000 mm

Overview of curtains From page 32 Operators and controls From page 46

Rolling Shutter Laths Decotherm S, HR 116 A

Double-skinned and thermally insulated



Decotherm S, steel

Galvanized special steel makes these profiles especially resistant to damage caused by transport, fitting and operation.

Either with or without colour coating.

The facetted inner profile face matches the micro-profiled outer face.



HR 116 A, aluminium

The robust profile HR 116 A is ideal for industrial halls with large structural openings. With the special texture of the Stucco-textured surface minor damages are hardly visible.

Matching inner and outer face, even with colour coating to choose.

Profile type	Decotherm S	HR 116 A	
Material Material	Steel	Aluminium	
Surfaces without colour coating	Galvanized without protective paint*	Stucco without protective paint	
Surfaces with colour coating	Exterior and interior with identical colour coating to choose	Exterior and interior with identical colour coating to choose	
Standard colours	RAL 9002 RAL 9006	RAL 9002 RAL 9006	
Preferred colours**	•	•	
Special colours	•	•	
Profile height	109 mm	119 mm	
Curtain weight	Approx. 10.3 kg/m ²	Approx. 10.0 kg/m ²	
Wind load class 2 up to a door width of	10000 mm	12000 mm	
Heat transmission EN 12428 (single profiles)	3.9 W/(m²·K)	5.3 W/(m²-K)	
Door type	SB Rolling Shutter TGT rolling shutter DD rolling shutter Classic rolling shutter	DD rolling shutter Classic rolling grille	
Windows	•	•	
Ventilation slots	_	•	

- * Differences in appearance between two doors may occur for technical reasons
- ** For preferred colours see page 41
- ***Ventilation laths HR 120 aero
- Optionally available
- Not available



All SB, TGT, DD rolling shutter curtains are supplied as standard with wind locks or pull-out protection. For further information, please see page 36.

Rolling Shutter Laths HR 120 A / S, HR 120 aero

Single-skinned



HR 120 A, aluminium

The HR 120 A profile is the ideal solution for unheated buildings. The bright-rolled version is the standard surface finish for this profile. The profile exterior of the aluminium coil-coated surface finish features high-quality colour coating.

HR 120 S, steel

With the HR 120 S profile made of heavy-duty steel with a galvanized finish, your door can withstand higher loads.

Interior in Basalt grey, RAL 7012, if colour-coated.



HR 120 aero, aluminium

This finely perforated profile permits the entry of adequate light and air. Dust, paper and other contaminants remain outside. The bright-rolled surface finish is particularly well-suited for simple applications without requirements to appearance. The exterior of the coil-coated surface finish features a high-quality colour coating.

Interior in Basalt grey, RAL 7012, if colour-coated.

Profile type	HR 120 A	HR 120 S	HR 120 aero	
Material	Aluminium	Steel	Aluminium	
Surfaces without colour coating	Bright-rolled and without protective paint	Galvanized without protective paint	Bright-rolled and without protective paint	
Surfaces with colour coating	Exterior: – Colour coating to choose Interior: Basalt grey protective paint, RAL 7012		Exterior: Colour coating to choose Interior: Basalt grey protective paint, RAL 7012	
Standard colours	RAL 9002 RAL 9006	-	RAL 9002 RAL 9006	
Preferred colours**	•		-	
Special colours	•	-	-	
Profile height	119 mm	119 mm	119 mm	
Curtain weight	Approx. 6.0 kg/m ²	Approx. 15.0 kg/m²	Approx. 5.5 kg/m²	
Wind load class 2 up to a door width of	7500 mm	10000 mm	5500 mm	
Heat transmission EN 12428 (single profiles)	-	-	-	
Door type	SB Rolling Shutter DD rolling shutter Classic rolling shutter	DD rolling shutter Classic rolling grille	SB Rolling Shutter DD rolling shutter Classic rolling shutter	
Windows	•	•	-	
Ventilation slots	***	_	-	

Rolling Grille Curtains HG-V, HG-S, HG-L, HG 75



HG-V, aluminium (reinforced)

The aluminium curtain, reinforced with V2 A stainless steel honeycomb connections, is ideal for wide openings such as underground garages or multi-storey car parks where high numbers of opening / closing cycles are the norm.



HG-S, steel

The robust and low-cost galvanized steel version is especially suitable for large widths and a high number of cycles.

Curtain type	HG-V	HG-S	HG-L	HG 75
Material	Aluminium	Steel	Aluminium	Aluminium
Surfaces without colour coating	Bright-rolled	Galvanized	Bright-rolled	
Surfaces with colour coating	-	Colour coating to choose	Colour coating to choose or anodised in a natural finish (E6 / EV 1)	RAL 9016, RAL 7035, RAL 9006, RAL 5011, RAL 8028, RAL 7016, RAL 9005
Weight of curtain	Approx. 7 kg/m²	Approx. 14 kg/m²	Approx. 6.5 kg/m²	Approx. 6.7 kg/m ²
Door type	DD rolling grille Classic rolling grille	DD rolling grille Classic rolling grille	SB rolling grille TGT rolling grille DD rolling grille	SB rolling grille



HG-L, lightweight and compact aluminium

The elegant and space-saving aluminium version is particularly suitable for use in shopping arcades. Grille and honeycomb connections with aluminium crossbars provide additional reach-through protection.



HG 75, aluminium

The extruded aluminium profiles are available in a powder-coated surface finish. The 100×40 mm square holes can be provided in a straight or offset arrangement.



Compact fitting dimensions and RC 2 security – optimal for store entrances

Thanks to its compact design, the new RollMatic rolling grille is the ideal solution for small store entrances in the tightest of spaces. The RollMatic rolling grille is available in the curtain variants HG-L and HG 75.

The combination with the AD 100 sliding door combines the requirements of a convenient automated daytime entrance and escape route as well as secure night time locking. This combination meets the RC 2 requirement (tested and approved) when the door and grille are closed.



More information can be found in the brochures "Rolling Grille RollMatic" and "Automatic Door Systems".

Wind Lock and Break-In-Resistance


For a sturdy and safe operation

Pull-out protection and wind lock

All rolling shutter and rolling grille curtains for door types SB, TGT and DD are supplied as standard with wind lock or pull-out protection. These prevent the curtain from being pushed out of the side guides. That is effective break-in-resistance! Furthermore, the potential wind loads that can affect the door are increased by this construction.



DD rolling shutter Decotherm S profile with plastic wind lock (standard)



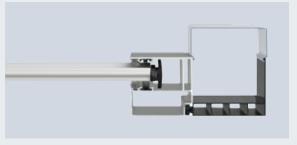
DD rolling shutter Decotherm S profile with steel wind lock (from 5000 mm door width or height or optionally higher wind load requirements)



DD rolling shutter HR 116 A profile with steel wind lock



DD rolling grille curtain HG-L, HG-V, HG-S with pull-out protection (shown HG-L)



SB / TGT rolling shutter Decotherm S profile with plastic wind lock

Break-In-Resistant Locks

Locks the bottom profile with the side guides



External view



Viewed from inside



Shootbolt



Lockable bottom profile with profile

cylinder for all door types Actuation either from the interior and exterior or only from the interior.



Shootbolt for DD and classic rolling shutter / rolling grille

The shootbolt can be fitted to the right or left of the side guide. The lock can be secured with a padlock (not suitable for external rolling shutters).



Electromagnetic locking for classic rolling shutters / rolling grilles

The automatic locking in the "Close" position can also be connected to a central control system.



Side door NT 60 // NEW

- For all rolling shutter and rolling grille curtains
- 60 mm aluminium frame construction
- As standard with all-round seals made of long-lasting, weather-resistant EPDM
- Two-part hinges, three-way adjustable
- Curtains fixed by glazing beads
- Also available with a fascia panel

Fittings

- Mortice lock with profile cylinder
- Offset lever handle set with oval rose escutcheon, made of black plastic
- On request also available as lever / knob handle sets
- Optionally available in natural finish cast aluminium, polished stainless steel or brushed stainless steel

Optional equipment


- Stainless steel push bar 38-2, brushed, 1000 mm high, outside, additionally with stainless steel lever handle set, inside
- Overhead door closer with hold-open device
- Push bar for escape door, inside (panic lock required)
- Multiple-point locking
- Window section with synthetic double pane



Side door NT 60 viewed for rolling shutters from outside



Side door NT 60 viewed for rolling grille from outside



View from inside with 3-way adjustable hinge



Viewed from inside with synthetic glazing



Lever handle set as standard



View from inside with 3-way adjustable hinge



Lever handle set as standard



Optional additional synthetic pane to provide full reach-through protection



Steel side doors with thermal break

MZ Thermo Plus multi-purpose door

- 65-mm-thick door leaf with thermal break and PU rigid foam infill
- Aluminium block frame with thermal break and threshold with thermal break
- High thermal insulation with a U-value = 0.82 W/(m²·K)
- Optionally available in a WK 2 KSI Thermo version with 42-mm-thick door leaf



Additional information can be found in the Function doors for construction projects brochure.

Coloured Rolling Shutters and Rolling Grilles

Create attractive accents



Matching door colours for facade

Coloured doors are increasingly used as design elements in modern industrial and commercial architecture. On account of their size alone, industrial rolling shutters and rolling grilles already play a key role in determining the visual appearance of the facade. This is why Hörmann offers you high-quality curtain coatings in more than 1000 RAL colours.

High-grade colour coating

Coil-coated rolling shutter laths provide long-term protection against adverse weather effects for surface finishes. Additional protective paint with polyamide particles reduces abrasion and noise.

All curtain and door types feature a bright-rolled bottom profile.

Special colours according to RAL



The colours shown are subject to the limitations of the printing process and cannot be regarded as binding.

All colours based on RAL.

Slight colour variations are permissible.

Standard colours

Grey white	RAL 9002
White aluminium	RAL 9006

Preferred colours

Grey aluminium	RAL 9007
Terra brown	RAL 8028
Anthracite grey	RAL 7016
Moss green // NEW	RAL 6005
Gentian blue	RAL 5010
Flame red	RAL 3000

The Safety of Hörmann Rolling Shutters and Rolling Grilles Is Certified

Safety features according to the European standard 13241-1 Hörmann products are tested and certified for:

- Anti-fall safeguard
- Trap protection
- Trap guard

Hörmann rolling shutters and rolling grilles work safely during all opening and closing phases - whether manually-operated or power-driven. In doors with an impulse control, the specified dynamic closing forces are reliably maintained through monitoring systems with an integrated self-test function.

At Hörmann, the door and operator are perfectly matched to each other, tested by independent organisations for your safety and in compliance with the relevant standards.

It pays to compare!

Rolling grilles in public, easily accessible areas

Special safety equipment is required in areas frequented by children, who may hang on the rolling grille.

Lintel trap guards always need to be fitted on DD and classic rolling grilles with impulse controls.

With rolling grille SB and TGT with operator WA 300 R S4, the safety requirements according to DIN 13241-1 are fulfilled by the standard power limit in the "Open" direction.

Anti-fall safeguard



Integral catch safety device in direct drive operators

This catch safety device offers especially good absorption, a large amount of power reserve and reliably prevents the door curtain from falling.

Separate catch safety device for chain drive and tubular operators

Just like the integral version, this version is a high-performance device that responds as soon as the speed limit is fractionally exceeded.

With the SB and TGT rolling shutters, the doubly secured tension spring assembly prevents the door from falling.

Trap protection and trap guard



Trap protection

Black plastic strips on the edges of the side guide protect against cuts.



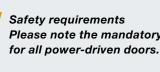
Curtain cover

The optional curtain cover for door types SB, TGT and DD prevents operators from reaching into the hazard area of the door curtain in accordance with the EN 13241-1 requirements.



Safety equipment

Closing edge safety device, lintel trap guard and through-traffic photocell are self-testing before and during every shutter cycle. If a malfunction is detected in just one of the units, the shutter's control system automatically switches to press-and-hold operation.




Please note the mandatory annual inspection

Well Thought-Out Designs with Convincing Performance Properties

Performance characteristics according to the European standard 13241-1 Hörmann products are tested and certified for:

- Thermal insulation
- Acoustic insulation
- Sealing
- Wind load

Thermal insulation and acoustic insulation







Thermal insulation


Minimal thermal bridges and use of fine-pored PU rigid foam infill ensure good thermal insulation in all doubleskinned door profiles compared with other rolling shutters.

Acoustic insulation

The door's curtain and sealing technology reduce noise from both outside and inside.

Sealing

Decotherm









Double-skinned DD and classic rolling shutters have all-round sealing. This is ensured by a frost-proof flexible lip seal along the bottom edge, a brush seal at the lintel optimally adapted to the door size, as well as a fine bristle seal in the side guides.

Stability



DD rolling shutter Decotherm S profile with steel wind lock



Robust wink locks and deflectionresistant bottom profiles enable your door to withstand high wind loads.

Compatible System Solutions

For high functional door safety





Better with a system

This means the components have been optimally adjusted to work together, ensuring the door's functional safety.

The uniform operating concept and the 7-segment displays facilitate daily use. Fitting is also simplified thanks to uniform housing and cable sets. This way, all Hörmann products work together optimally and efficiently:

- Industrial doors
- Loading technology
- OPERATORS
- Controls
- Accessories

Operators WA 250 R S4 / WA 300 R S4

For SB rolling shutters / rolling grilles
For TGT underground garage rolling shutter / rolling grille

WA 250 R S4 with press-and-hold operation

- Inexpensive operator for SB rolling shutters / rolling grilles
- Ideally suited for doors with low operating frequency
- Integrated operator control with push button DTH-R
- Opening and closing when button is pressed (press-and-hold operation)
- Low power consumption in standby of approx. 1 watt (if no other electrical accessories are connected)
- Soft start and soft stop for gentle door operation
- Limit switch reporting or start warning with traffic lights can be optionally connected via additional prints.

WA 300 R S4 with impulse operation and standard power limit

- "Comfort" operator for SB rolling shutters / rolling grilles and TGT underground garage rolling shutters / rolling grilles
- Automatic opening and closing after pressing the button (impulse operation)
- Low power consumption in standby of approx. 1 watt (if no other electrical accessories are connected)
- Soft start and soft stop for gentle door operation
- Automatic timer
- Integrated operator control with push button DTH-R
- Functional extension with external control 360: second opening height, traffic control (in combination with activating kit for warning light and photocell)

Power limit in "Open" and "Close" directions as standard

- Easy to fit, since no closing edge safety device and lintel trap guard needs to be installed on the door
- Low maintenance, as there are no sensors with spiral cables susceptible to wear fitted to the door curtain
- Economical, due to short fitting times and low maintenance requirements

Impulse operation without closing edge safety device

Size range for Decotherm S rolling shutters, HG-L rolling grilles and TGT rolling shutters / rolling grilles

Size range for the TGT HG-L rolling grille









Easy fitting without forklift with the optional gearbox fitting (for rolling shutters with Decotherm S curtain and rolling grilles with HG-L curtain)

Operator WA 300 AR S4

For SB rolling shutters / rolling grilles







WA 300 AR S4 The compact operator

- Compact operator solution for SB rolling shutters / rolling grilles
- Small operator unit next to the barrel, no visible components underneath the door barrel
- Only 100 mm additional sideroom is required on the operator side
- Quiet and gentle door travel with soft start and soft stop
- Control unit 300 can be installed separately
- Quick and convenient setting of the travel limits and control parameters from the floor
- Can be upgraded with external control 360
- Easy switching to manual door operation (for use inside and outside buildings) with the standard "secured release"
- Available with and without curtain cover
- Suitable for indoor and outdoor use, optimally suited for shop and underground garage doors

Power limit in "Open" and "Close" directions as standard

- Impulse operation without closing edge safety device (see page 46 below)
- Easy to fit, since no closing edge safety device and lintel trap guard needs to be installed on the door
- Low maintenance, as there are no sensors with spiral cables susceptible to wear fitted to the door curtain
- **Economical**, due to short fitting times and low maintenance requirements



External control unit 300

Direct Drive Operator

For DD rolling shutters / rolling grilles

Direct drive operator

- Powerful direct drive operator with absolute encoder (AWG)
- Integrated position-independent catch safety device
- Variable operator fitting
 - 1 Towards bottom
 - 2 Horizontal
 - Towards top
- With the horizontal or upward alignment, no operator technology is visible underneath the barrel
- Free choice of fitting position during fitting







Accessory Package S6 with FU Operator

For DD rolling shutters







Optional accessory package S6 Fast and reliable with soft start and soft stop

- For rolling shutter DD with Decotherm S curtain and colour coating
- Powerful 1-phase FU operator with soft start and soft stop for gentle door travel
- Up to 30 door cycles per hour or 300 per day possible
- The door construction is designed for at least 200000 door cycles
- Opening speed up to 1.1 m/sec
- Light grilles in the side guides safeguard the door area even with high closing speeds 2
- No-wear monitoring of the door operation as no sensors are required on the curtain
- L-Pads on the inside of the curtain to minimise noise and wear
- Space-saving design with only 100 mm of additional required headroom (compared to a standard version DD rolling shutter with the same size)
- Optimises the flow of traffic and reduces energy loss
- Max. width 5000 mm, max. height 8500 mm

Direct Drive, Chain Drive and Tubular Operators

For classic rolling shutter / rolling grille

Direct drive operators

- Ideal for small to medium-sized rolling shutters and rolling grilles
- With integral catch safety device



Chain drive operators

- Powerful operator for large rolling shutters
- With plug-in connections for mains cables and connection cables
- With a separate catch safety device as standard



Tubular operators

- For small doors with especially limited fitting space at the sides and few door cycles per day
- With a separate catch safety device as standard



Hörmann Is Your Partner for Special Solutions

Special control construction





Hörmann offers you a complete and individual control concept from a single source. From the integration of the Hörmann special control into your control concept to a complete central control for all functions as well as PC-based visualisation of all door and loading components.



Individual in-house project development



Modular solutions, compatible with the Hörmann operator technology



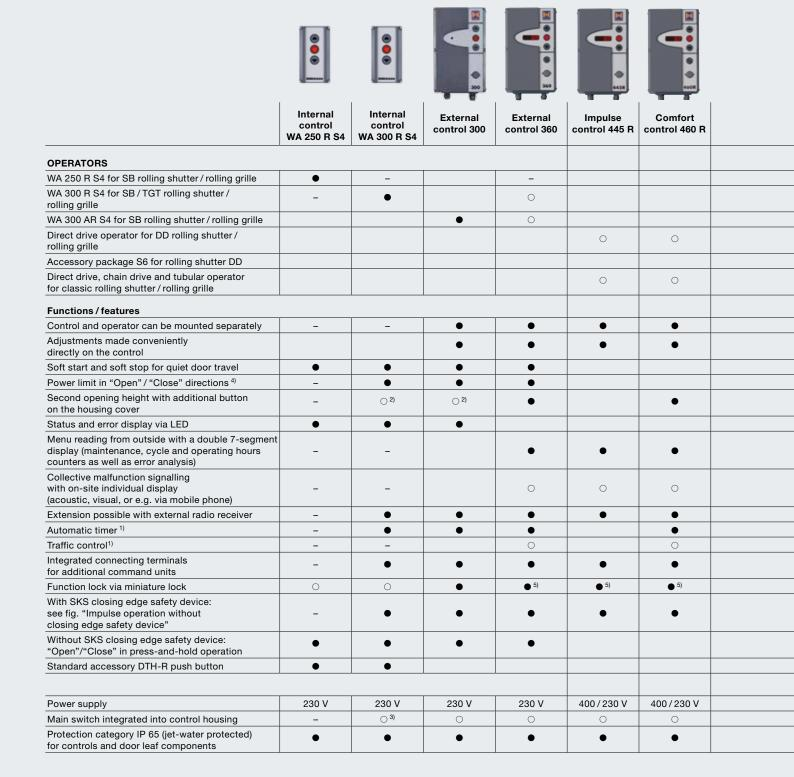
More information can be found in the Special control systems brochure.



Controlled processes through visualisation on a control panel or web application

Controls

Compatible system solutions



as standard

- with corresponding equipment possibly with additional control
- Not available
- 1) Only in combination with an activating kit for warning light and photocell or light grille
- 2) Possible in combination with UAP1-300 and DTH I or DTH IM
- $^{\mbox{\tiny 3)}}\,$ In combination with push button control 300 U
- 4) In the "Close" direction, the power limit is only possible in the indicated curtain variants and size ranges (see "Impulse operation without closing edge safety device", see page 46)
- 5) Convertible to profile half cylinder



Comfort control B 455 R	FU control B 971 R S6
0	0
•	•
•	•
•	•
0	0
•	•
•	•
•	•
● 5)	● 5)
•	•
•	•
230 V	230 V
0	0
•	•



Optional: Profile half cylinder For all external controls



Optional: Main switch For all external controls



Optional push button control

Push button control 300 U (figure above) forms a compact unit with dock leveller controls 420 S and 420 T. Combined with a dock leveller control including energy-saver function, this reduces energy consumption.
Push button control 300 U is also optionally available with integrated main switch (not shown).

- On request with integrated option relay:

 "Open" limit switch reporting for dock leveller release

 No magnetic switch required on the door
- Minimum cabling required

Optional: Key switch post STI 1

For installing a maximum of 2 controls with additional housing. Colour: White aluminium RAL 9006 Dimensions: 200 × 60 mm, height 1660 mm



Radio control, receivers



Hörmann BiSecur (BS)

The modern radio system for industrial door operators

The bi-directional BiSecur radio system is based on future-oriented technology for the convenient and secure operation of industrial doors. The extremely secure BiSecur encryption protocol makes sure that no-one can copy your radio signal. It was tested and certified by security experts at Bochum University.

Your advantages

- . 128-bit encryption with the same high security level as in online banking
- Interference-resistant radio signal with a stable range
- Convenient inquiry of the door position*
- Backwards compatible, i.e. radio receivers with the frequency 868 MHz (2005 to June 2012) can also be operated with BiSecur control elements















5-button hand transmitter HS 5 BS

With additional button for querying the door position*, black or white textured surface, with chrome caps



With additional button for querying the door position*, black textured surface, with chrome caps

4-button hand transmitter HS 4 BS // NEW

Black textured with chrome caps

1-button hand transmitter HS 1 BS

Black textured with chrome caps





Additional function: copy protection for hand transmitter coding, with chrome caps





2-button hand transmitter HSE 2 BS

High-gloss black or white, with chrome caps



4-button hand transmitter
HSE 4 BS // NEW

Black textured surface with chrome or plastic caps





1-button hand transmitter HSE 1 BS // NEW

Black textured with chrome caps

WA 300 S4 optionally with bi-directional receiver ESEi BS, all other operators optionally with bi-directional receiver HET-2 24 BS and feedback on the end-of-travel positions.





Industrial hand transmitter HSI BS

To control up to 1000 doors, with a display and extra-large quick selection buttons for easier operation with work gloves, transferring of hand transmitter coding to other devices possible



Radio code switch FCT 3 BS

With illuminated buttons 3 function codes



Radio code switch FCT 10 BS

With illuminated buttons and protective cover, 10 function codes



♦ BiSecur

Radio finger-scan FFL 12 BS

2 function codes and up to 12 fingerprints



1-channel relay receiver HER 1 BS

With volt-free relay output with status query



2-channel relay receiver

HER 2 BS With 2 volt-free relay outputs with status query and external antenna



2-channel relay receiver HET-E2 24 BS

With 2 volt-free relay outputs for choosing the direction, a 2-pin input for volt-free Open and Close limit switch reporting (for querying the door position)



4-channel relay receiver

With 4 volt-free relay outputs with status query



3-channel receiver HEI 3 BS

For controlling 3 functions



Bi-directional receiver ESEi BS

For querying door position

♦BiSecur

Push buttons



Push button DTH-R

For separate control of the door in the "Open" / "Close" positions, with separate stop button. Dimensions: 90 × 160 × 55 mm (W × H × D)

 $90 \times 160 \times 55$ mm (W × H × D) Protection category: IP 65

For controls 360, 445 R, 460 R, B 455 R and integrated controls WA 250 R S4, WA 300 R S4



Push button DTH-RM

For separate control of the door in the "Open" / "Close" positions, with separate stop button, with miniature lock (operator is deactivated). Operator movement is no longer possible.), 2 keys included in the scope of delivery. Dimensions:

 $90 \times 160 \times 55$ mm (W × H × D) Protection category: IP 65

For controls 360, 445 R, 460 R, B 455 R and integrated controls WA 250 R S4, WA 300 R S4



Push button DTH-I

For control of the door in the "Open / Close" positions, with separate stop button, 1/2-open button to open the door up to the programmed intermediate travel limit.

Dimensions:

 $90 \times 160 \times 55$ mm (W × H × D) Protection category: IP 65

For controls 360, 460 R and integrated controls WA 300 R S4



Push button DTH-IM

For control of the door in the "Open / Close" positions, with separate stop button, 1/2-open button to open the door up to the programmed intermediate travel limit, with miniature lock (Operator is deactivated. Operator movement is no longer possible.), 2 keys included in the scope of delivery.

Dimensions:

 $90 \times 160 \times 55$ mm (W × H × D) Protection category: IP 65

For controls 360, 460 R and integrated controls WA 300 R S4



Push button DT 02

For control of the door in the "Open / Close" positions, with separate stop button. Dimensions:

 $75 \times 145 \times 70$ mm (W × H × D) Protection category: IP 65

For controls 360, 445 R, 460 R and B 455 R



Push button DT 03

For separate control of both operational directions, with separate stop button. Dimensions: $75 \times 180 \times 70 \text{ mm (W} \times \text{H} \times \text{D)}$

Protection category: IP 65

For controls 360, 445 R, 460 R and B 455 R



Push button DT 04

For separate control of the door in the "Open / Close" positions, with separate stop button, 1/2-open button to open the door up to the programmed intermediate travel limit.

Dimensions:

 $75 \times 225 \times 70$ mm (W × H × D) Protection category: IP 65

For controls 360, 460 R and B 455 R



Push button DTN A 30

For separate control of the door in the "Open" / "Close" positions, with separate stop button (stays depressed after actuation in order to prevent unauthorised operation. Unlocking with key), 2 keys included in the scope of delivery, Dimensions:

 $75 \times 180 \times 105$ mm (W × H × D) Protection category: IP 65

For controls 360, 445 R, 460 R and B 455 R

Push buttons, key switches, key switch posts



Push button DTP 02

For control of the door in the "Open / Close" positions, with separate stop button and control voltage indicator, lockable with profile half cylinder (available as accessory). Dimensions: 77 × 235 × 70 mm (W × H × D) Protection category: IP 44

For controls 360, 445 R, 460 R, B 455 R and integrated control WA 300 R S4



Push button DTP 03

For separate control of the door in the "Open / Close" positions, with separate stop button and control voltage indicator, lockable with profile half cylinder (available as accessory).

Dimensions:

 $77 \times 270 \times 70$ mm (W × H × D), Protection category: IP 44

For controls 360, 445 R, 460 R, B 455 R and integrated controls WA 250 R S4, WA 300 R S4



Emergency-off button DTN 10

To quickly immobilise the door, push-to-lock button (mushroom button), surface-mounted. Dimensions: 93 × 93 × 95 mm (W × H × D) Protection category: IP 65

For controls 360, 445 R, 460 R, B 455 R and integrated controls WA 250 R S4, WA 300 R S4



Emergency-off button DTNG 10

To quickly immobilise the door, push-to-lock mushroom button, Surface-mounted Dimensions: 93 × 93 × 95 mm (W × H × D) Protection category: IP 65

For controls 360, 445 R, 460 R, B 455 R and integrated controls WA 250 R S4, WA 300 R S4

The lockable function serves to isolate the control voltage and immobilises the command units. Profile half cylinders are not included in the scope of delivery for the push buttons.



Key switch ESA 30 Surface-mounted version

With 3 keys Impulse or "Open / Close" function selectable. Dimensions: $73 \times 73 \times 50$ mm (W × H × D) Protection category: IP 54



Key switch ESU 30 Recessed version

With 3 keys Impulse or "Open / Close" function selectable. Dimensions of switch box: 60 mm (d), 58 mm (D) Dimensions of cover: 90 × 100 mm (W × H), Wall recess: 65 mm (d), 60 mm (D) Protection category: IP 54



Key switch STAP 30 Surface-mounted

version

With 3 keys Impulse or "Open / Close" function selectable. Dimensions: $80 \times 110 \times 68 \text{ mm}$ (W × H × D) Protection category: IP 54



Key switch STUP 30 Recessed version

With 3 keys Impulse or "Open / Close" function selectable. Dimensions of switch box: 60 mm (d), 58 mm (D) Dimensions of cover: 80 × 110 mm (W × H) Wall recess: 65 mm (d), 60 mm (D) Protection category: IP 54

Key switch post STS 1

With adapter for installing command units (e.g. transponder key switch, code switch, finger-scan or key switch). The command units must be ordered separately. The post is anodised aluminium (natural finish). Top and bottom end of post in Slate grey, RAL 7015.

Dimensions: 300 mm (d), 1250 mm (H) Protection category: IP 44

Version with fitted key switch STUP (available as accessory)



Code switches









Code switch CTR 1b, CTR 3b

The code switches CTR 1b and CTR 3b offer a high level of security against unauthorised opening. You simply enter your own personal code – a key is no longer needed.

With the CTR 3b comfort version, you can open a second door and also switch on the outside lights or change the direction of the door.

Dimensions:

 $80\times110\times17$ mm (W × H × D), Decoder housing: $140\times130\times50$ mm (W × H × D) Keypad protection category: IP 65 Decoder housing protection category: IP 54 Switching capacity: 2.5 A/30 V DC 500 W/250 V AC

CTV 1 / CTV 3 code switch

The code switches are especially robust and protected against vandalism. To operate, you enter your own personal code – no key is needed. With the CTV 3 comfort version, you can open a second door and also switch on the outside lights or change the direction of the door.

Dimensions:

 $75\times75\times13$ mm (W × H × D), Decoder housing: $140\times130\times50$ mm (W × H × D) Keypad protection category: IP 65 Decoder housing protection category: IP 54 Switching capacity: 2.5 A/30 V DC 500 W/250 V AC





Finger-scan FL 12, FL 100

A fingerprint is enough to securely and conveniently open your rolling shutter / rolling grille. The finger-scan is available in two versions, as an FL 12 or FL 100 to store 12 or 100 fingerprints, respectively.

Dimensions: $80 \times 110 \times 39 \text{ mm } (W \times H \times D)$ Decoder housing: $70 \times 275 \times 50 \text{ mm } (W \times H \times D)$ Reader protection category: IP 65 Decoder housing protection category: IP 56 Switching capacity: 2.0 A/30 V DC

Transponder key switch TTR 100, TTR 1000

The convenient solution when several persons require access to the building. You simply hold the transponder key with your personal security code approx. 2 cm in front of the reader (non-contact system). A major benefit in the dark. Two transponder keys are included. Suitable for max. 100 transponder keys (TTR 100) or 1000 transponder keys (TTR 1000). Alternatively, transponder cards can also be used.

Dimensions:

80 × 110 × 17 mm (W × H × D),
Decoder housing:
140 × 130 × 50 mm (W × H × D)
Transponder pad protection category: IP 65
Decoder housing protection category: IP 54
Switching capacity: 2.5 A / 30 V DC
500 W / 250 V AC

Photocells, light grilles, key switch posts



Reflection photocell RL 50 / RL 300

Photocell with transmitter / receiver unit and reflector.

The photocell is tested by the control prior to each closing cycle.

Connected via a system cable (RL 50, length 2 m) or a 2-wire cable (RL 300, length 10 m). Dimensions: $45 \times 86 \times 39$ mm (W × H × D), Protection category: IP 65

Protection category: IP 65 Reflector range up to 8 m (standard): 30 × 60 mm (W × H),

Reflector range up to 12 m (not shown): 80 mm diameter

Optional: weather protective cover **// NEW** (not shown), anti-fog coating



One-way photocell EL 51

(not shown)

Photocell with separate transmitter and receiver.
The photocell is tested by the control prior to each closing cycle.
Connected via a system cable.
Max. range 8.0 m
Dimensions with fitting bracket: $45 \times 85 \times 31$ mm (W × H × D)
Protection category: IP 65

Optional: weather protective cover // NEW



Pull switch ZT 2 with cord

Impulse generation to open or close the door Dimensions: $60 \times 90 \times 55$ mm (W \times H \times D), Pull cord length: 3.2 m Protection category: IP 65

KA 1 cantilever arm (not shown), extension 1680 – 3080 mm, can be used with ZT 2

Light grille HLG-V as advance protection // NEW

The light grille additionally monitors the main closing edge of the door at a height of 2500 mm. Fitting is possible both on the outside on the facade and in the reveal as well as to the guide rail. Optionally, the HLG-V can also be integrated into the key switch post set STL made of weather-resistant anodised aluminium.

Max. range: max. 10 m, protection category: IP 65, operating temperature: -20 °C to +60 °C, resolution: < 50 mm (under 500 mm); < 200 mm (over 500 mm), increased security with cross-beam sensor technology, easy alignment possible, connection cables included in the scope of delivery



Fitting in the reveal



Fitting to the guide rail



Fitting with key switch post set STL

Activating kit for warning lights, LED warning lights



Multi-function circuit board to be fitted in existing housing or optionally in separate extension housing (shown)

Limit switch reporting, momentary impulse, collective malfunction signalling.

Extension unit for controls 445 R, 460 R, B 455 R

Dimensions of additional housing: 202 × 164 × 130 mm (W × H × D) Protection category: IP 65 A circuit board can be optionally mounted in the control.



Digital weekly timer in a separate additional housing

The timer can switch command units on and off via a volt-free contact. Extension unit for controls 460 R, B 455 R Switching capacity: 230 V AC 2.5 A/500 W Can be switched over to summer/winter time Manual switching: automatic operation, switching preselection "permanently ON/OFF"

Dimensions of additional housing: $202 \times 164 \times 130$ mm (W \times H \times D) Protection category: IP 65



Summer / winter activating kit in an additional housing

Function for full opening of door and individually programmable intermediate travel limit.

Extension unit for controls 460 R, B 455 R

Dimensions of additional housing: $202 \times 164 \times 130$ mm (W \times H \times D) Protection category: IP 65



DI 1 induction loop in a separate additional housing

Suitable for one induction loop.
The detector has a normally open contact and a change-over contact.

DI 2 induction loop (not shown) in a separate additional housing

Supplied without loop cable

Suitable for two separate induction loops. The detector has two volt-free normally open contacts.

Can be set for impulse or permanent contact. Directional recognition possible.

Dimensions of additional housing: 202 × 164 × 130 mm (W × H × D)

Switching capacity:

DI 1: low voltage 2 A, 125 V A / 60 W

DI 2: 250 V AC, 4 A, 1000 VA, (resistive load AC)



Loop cable for induction loop

Roll of 50 m, Cable designation: SIAF, Cross section: 1.5 mm², Colour: brown

Warning lights with bright, long-lasting LEDs













Activating kit for warning light for fitting in an existing housing or optionally in a separate extension housing, incl. 2 yellow warning lights

Extension unit for control 445 R, 460 R, B 455 R. The activating kit for warning lights serves as a visual indicator while the door is moving (weekly timer, optional for 460 R, B 455 R). Applications: Start warning (for 445 R, 460 R, B 455 R), automatic timer (460 R, B 455 R).

Traffic light dimensions: $180\times250\times290~\text{mm}~(\text{W}\times\text{H}\times\text{D})$ Dimensions of additional housing: $202\times164\times130~\text{mm}~(\text{W}\times\text{H}\times\text{D})$ Contact load: 250~V~AC: 2.5~A/500~W Protection category: IP 65 Traffic light material:

High-quality aluminium housing, powder-coated

Applications:
Start warning (for 445 R, 460 R, B 455 R),
automatic timer (460 R, B 455 R).
After the set hold-open phase has elapsed (0 – 480 s),
the warning lights flash during the set pre-warning phase (0 – 70 s).

Traffic light dimensions:

180 × 250 × 290 mm (W × H × D)

Traffic control in a separate additional housing or for fitting in an existing housing, incl. 2 red/green warning lights

Extension unit for control 460 R and B 455 R.

The activating kit for warning lights serves as a visual indicator for regulating the entrance and exit (optional weekly timer).

Duration of the green phase: Adjustable from 0 – 480 s

Duration of the clearance phase: Adjustable from 0 – 70 s

Traffic light dimensions: $180\times410\times290~\text{mm}~(\text{W}\times\text{H}\times\text{D})$ Dimensions of additional housing: $202\times164\times130~\text{mm}~(\text{W}\times\text{H}\times\text{D})$ Contact load: 250~V~AC: 2.5~A/500~W, Protection category: IP 65 Traffic light material: High-quality aluminium housing, powder-coated



UAP 1-300 for WA 300 R S4

For impulse selection, partial opening function, limit switch reporting and activating kit for warning light with 2 m system cable Protection category: IP 65 Max. switching capacity: 30 V DC / 2.5 A (resistive load) 250 V AC/500 W (resistive load) Dimensions: 110 × 45 × 40 mm (W × H × D)



HOR 1-300 for WA 300 R S4

To control limit switch reporting or warning lights with 2 m connecting lead Protection category: IP 44 Max. switching capacity: 30 V DC / 2.5 A (resistive load) 250 V AC/500 W (resistive load) Dimensions: 110 × 45 × 40 mm (W × H × D)



Radar movement detector RBM 2

For "Open door" impulse with directional recognition, max. fitting height: 6 m Dimensions: 155 × 132 × 58 mm (W × H × D) Contact load: 24 AC / DC, 1 A at resistive load Protection category: IP 65

Optional: remote control for radar movement detector

Overview of Rolling Shutters and Rolling Grilles

Construction and quality features

● = Standard ○ = Optional

○ = Optional								
		SB Rolling Shutter			SB rolli	SB rolling grille		
		Decotherm	HR	120	HG-L	HG 75		
		S	Α	aero				
Wind load EN 12424	Class 2 up to door width in mm	5000	5000	4000	-	-		
	Higher wind loads on request	-	-	-	-	-		
	Wind lock	•	•	•	-	-		
Water tightness EN 12425	5	0	0	0	0	0		
Thermal insulation	Appendix B EN 12428 Individual shutter section (U = W/(m²-K))	3,9	-	-	-	-		
	Shutter 4×4 m, fitted (U = W/(m ² ·K))	4,1	-	-	-	-		
Door sizes	Max. width (LZ) mm	5000	5000	4000	6000	6000		
	Max. height (RM) mm	4500	4500	4000	4500	3500		
Space requirements	See the technical manual							
Curtain material	Single-skinned steel	-	-	-	-	-		
	Double-skinned steel	•	-	-	-	-		
	Single-skinned aluminium	-	•	•	•	•		
	Double-skinned aluminium	-	-	-	-	-		
Curtain surface	Galvanized steel	•	-	-	-	-		
	Galvanized steel coated in RAL 9002	0	-	-	-	-		
	Galvanized steel coated in RAL 9006	0	-	-	-	-		
	Galvanized steel coated in RAL to choose	0	-	-	-	-		
	Bright-rolled aluminium	-	•	•	-	-		
	Mill-finished aluminium	-	-	-	•	-		
	Stucco-textured aluminium	-	-	-	-	-		
	Aluminium coated in RAL 9002	-	0	0	0	-		
	Aluminium coated in RAL 9006	-	0	0	0	0		
	Aluminium coated in RAL to choose	-	0	-	0	0*		
	Anodised aluminium E6 / EV 1	-	-	-	0	-		
Own weight of curtain	Approx. kg/m²	10,3	6,0	5,5	6,5	6,7		
Side door	Matching the door	0	0	0	-	-		
Glazing	Standard arrangement	0	0	-	-	-		
	Logistics arrangement	0	0	-	-	-		
Seals	All-round on 4 sides	0	0	-	-	-		
Break-in-resistance	Pull-out protection	•	•	•	•	•		
	Internal locking	0	0	0	0	0		
	External / internal locking	0	0	0	0	0		
Anti-lift kit		-	-	-	•	•		
Safety equipment	Finger trap protection	•	•	•	-	-		
	Side trap guard	0	0	0	0	0		
	Safety catch	•	•	•	•	•		
Fastening options	Concrete	•	•	•	•	•		
	Steel	•	•	•	•	•		
	Brickwork	•	•	•	•	•		
	Timber	•	•	•	•	•		

^{*} RAL 9016, RAL 7035, RAL 9006, RAL 5011, RAL 8028, RAL 7016, RAL 9005

^{**} Shutter 4 × 2.4 m, fitted

TGT rolling shutter / rolling grille		er / DD rolling shutter				DD rolling grille			
Decotherm	HG-L	Decotherm	HR 116		HR 120		HG-L	HG-V	HG-S
s		s	Α	Α	S	aero			
5000	-	10000	10000	7500	10000	4500	-	_	_
-	-	0	0	0	0	-	-	-	_
•	•	•	•	•	•	•	-	-	-
0	0	0	0	0	0	0	0	0	0
3,9	-	3,9	5,3	-	-	-	-	-	-
4.2**	-	4,1	5,3	-	-	-	-	-	-
5000	6000	10000	12000	12000	12000	12000	9000	12000	12000
2400	2400	8000	9000	8000	8000	8000	5500	8000	8000
_	-	-	-	-	•	-	-	-	•
•	-	•	-	-	-	-	-	-	-
-	•	-	-	•	-	•	•	•	-
-	-	-	•	-	-	-	-	-	-
•	-	•	-	-	•	-	-	-	•
0	-	0	-	-	-	-	-	-	-
0	-	0	-	-	-	-	-	-	-
0	-	0	-	-	-	-	-	-	0
-	-	-	-	•	-	•	-	•	_
-	•	-	-	-	-	-	•	_	_
-	-	-	•	-	-	-	-	_	_
-	0	-	0	0	-	0	-	_	_
-	0	-	0	0	-	0	-	_	_
-	0	-	0	0	-	-	0	-	_
-	0	-	-	-	-	-	0	-	-
10,3	6,5	10,3	10,0	6,0	15,0	5,5	6,5	7,5	15
0	-	0	0	0	0	0	-	0	0
0	-	0	0	0	0	-	-	-	_
0	-	0	0	0	0	-	-	-	_
0	-	•	•	•	•	-	-	-	_
•	•	•	•	•	•	-	•	•	•
0	0	0	0	0	0	0	0	0	0
0	0	0	0	0	0	0	0	0	0
-	•	-	-	-	-	-	•	•	•
•	-	•	•	•	•	•	-	-	_
0	0	0	0	0	0	0	0	0	0
•	•	•	•	•	•	•	•	•	•
•	•	•	•	•	•	•	•	•	•
•	•	•	•	•	•	•	•	•	•
•	•	•	•	•	•	•	•	•	•
•	•	•	•	•	•	•	•	•	•

Overview of Rolling Shutters and Rolling Grilles

Construction and quality features

● = Standard ○ = Optional

			Classic rolling shutter				
		Decotherm	HR 116		HR 120		
		s	Α	Α	s	aero	
Wind load EN 12424	Class 2 up to door width in mm	10000	10000	7500	10000	4500	
	Higher wind loads on request	0	0	0	0	0	
	Wind lock	0	0	0	0	0	
Water tightness EN 12425		0	0	0	0	0	
Thermal insulation	Appendix B EN 12428 Individual shutter section (U = W/(m²·K))	3,9	5,3	-	-	-	
	Shutter 4 × 4 m, fitted (U = W/(m²·K))	4,2	5,4	-	-	-	
Door sizes	Max. width (LZ) mm	10000	11750	11750	11750	11750	
	Max. height (RM) mm	9000	9000	8000	8000	8000	
Space requirements	See the technical manual	'					•
Curtain material	Single-skinned steel	-	-	-	•	-	
	Double-skinned steel	•	-	-	-	-	
	Single-skinned aluminium	-	-	•	-	•	
	Double-skinned aluminium	- 1	•	-	-	-	
Curtain surface	Galvanized steel	•	-	-	•	-	
	Galvanized steel coated in RAL 9002	0	-	-	-	-	
	Galvanized steel coated in RAL 9006	0	-	-	-	-	
	Galvanized steel coated in RAL to choose	0	-	-	-	-	
	Bright-rolled aluminium	-	-	•	-	•	
	Mill-finished aluminium	-	-	-	-	-	
	Stucco-textured aluminium	-	•	-	-	-	
	Aluminium coated in RAL 9002	-	0	0	-	0	
	Aluminium coated in RAL 9006	-	0	0	-	0	
	Aluminium coated in RAL to choose	-	0	0	-	-	
	Anodised aluminium E6 / EV 1	-	-	-	-	-	_
Own weight of curtain	Approx. kg/m²	10,3	10,0	6,0	15,0	5,5	
Side door	Matching the door	0	0	0	0	0	
Glazing	Standard arrangement	0	0	0	0	-	
	Logistics arrangement	0	0	0	0	-	
Seals	All-round on 4 sides	•	•	•	•	-	
Break-in-resistance	Pull-out protection	-	-	-	-	-	
	Internal locking	0	0	0	0	0	
	External / internal locking	0	0	0	0	0	
Anti-lift kit		- 1	-	-	-	-	
Safety equipment	Finger trap protection	•	•	•	•	•	
	Side trap guard	0	0	0	0	0	
	Safety catch	•	•	•	•	•	
Fastening options	Concrete	•	•	•	•	•	
	Steel	•	•	•	•	•	
	Brickwork	•	•	•	•	•	
	Timber	•	•	•	•	•	

^{*} RAL 9016, RAL 7035, RAL 9006, RAL 5011, RAL 8028, RAL 7016, RAL 9005

Classic rolling grille				
HG-V HG-S				
110-1	110-0			
_	_			
_	_			
_	_			
0	0			
_	_			
_	_			
11750	11750			
8000	8000			
_	•			
-	-			
•	-			
_	-			
-	0			
_	0			
_	0			
•	-			
-	-			
_	_			
_	-			
-	-			
-	-			
7,5	15			
0	0			
_	-			
-	-			
-	-			
-	-			
0	0			
	0			
•	•			
-	• - • • • • • • • • • • • • • • • • • •			
•	0			
•	•			
•	•			
•	•			
•	•			
•	•			

Hörmann product range

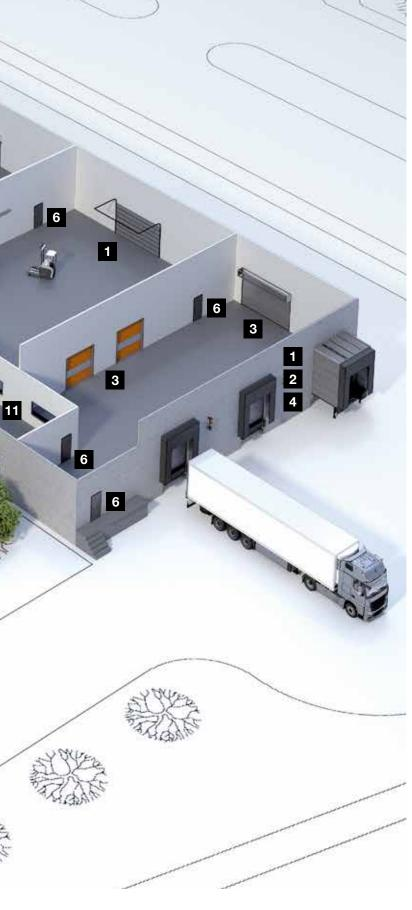
Everything from a single source for your construction project





Quick service with testing, maintenance and repairs

Our extensive service network means that we are always nearby and at your service around the clock.





Sectional doors



Rolling shutters and rolling grilles



High-speed doors



Loading technology



Steel and stainless steel sliding doors



Steel and aluminium multi-function doors



Steel and stainless steel doors



Steel frames with high-quality timber function doors from Schörghuber



Fully glazed tubular frame parts



Automatic sliding doors




Visibility window



Collective garage doors

Hörmann: Quality without Compromise



Hörmann is the only manufacturer worldwide that offers you a complete range of all major building products from one source. We manufacture in highly-specialised factories using the latest production technologies. The close-meshed network of sales and service companies throughout Europe, and activities in the USA and China, make Hörmann your strong partner for first-class building products, offering "Quality without Compromise".

GARAGE DOORS
OPERATORS
INDUSTRIAL DOORS
LOADING EQUIPMENT
HINGED DOORS
DOOR FRAMES

